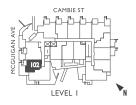
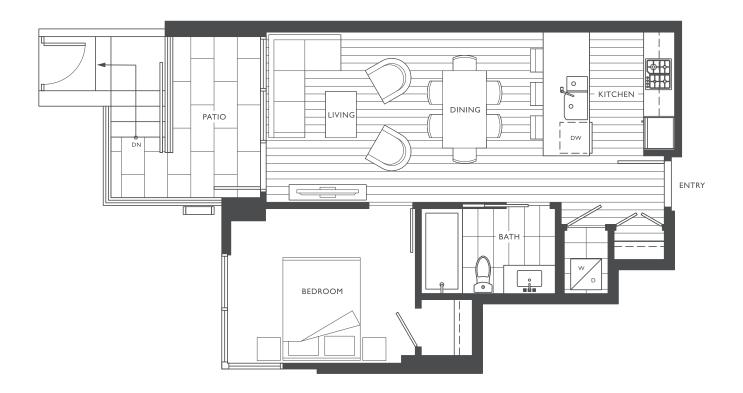
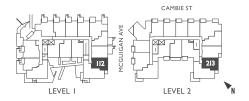
B1 557 SF I BEDROOM I BATHROOM





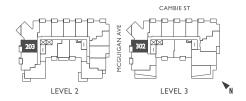
B2 | 596 - 598 SF





627 - 628 SF

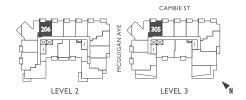
I BEDROOM + DEN
I BATHROOM





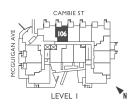
626 SF

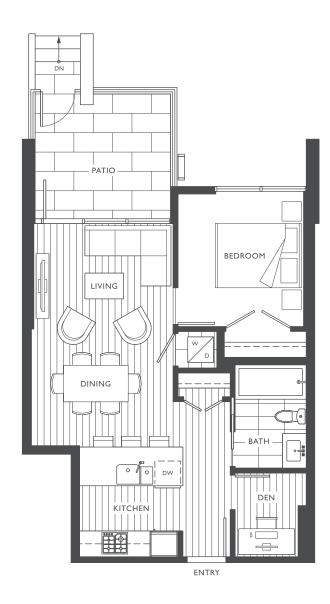
I BEDROOM + DEN
I BATHROOM





- I BEDROOM + DEN I BATHROOM





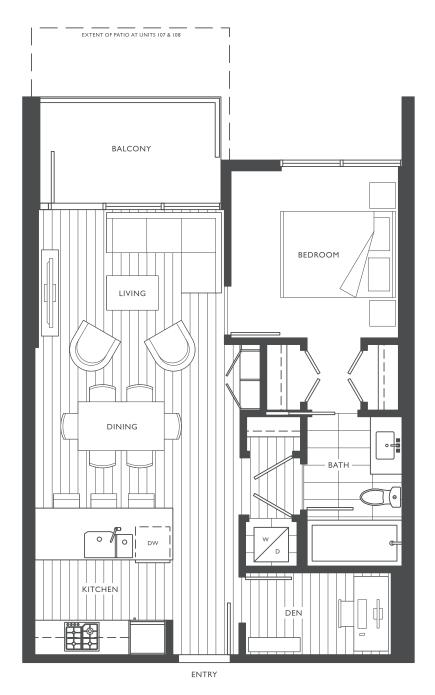
C5

615 SF

I BEDROOM + DEN

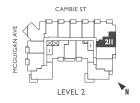
I BATHROOM

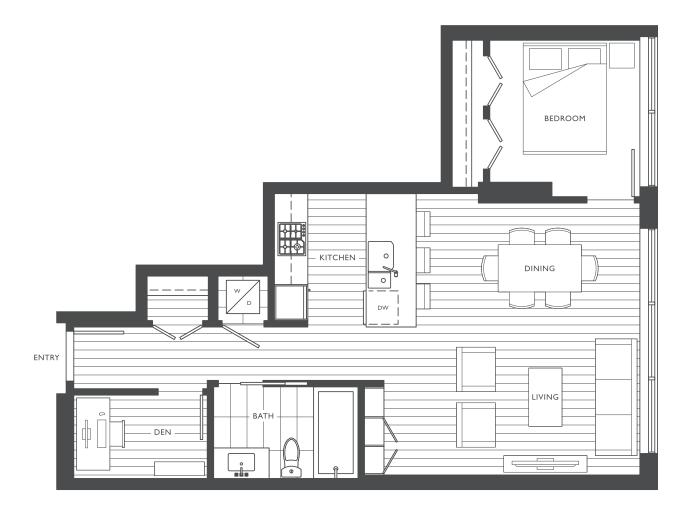




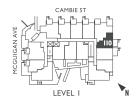
670 SF

I BEDROOM + DEN
I BATHROOM





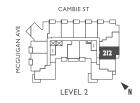
CGA | 558 SF | I BEDROOM + DEN | I BATHROOM





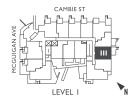
735 SF

I BEDROOM + DEN
I BATHROOM



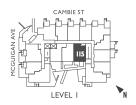


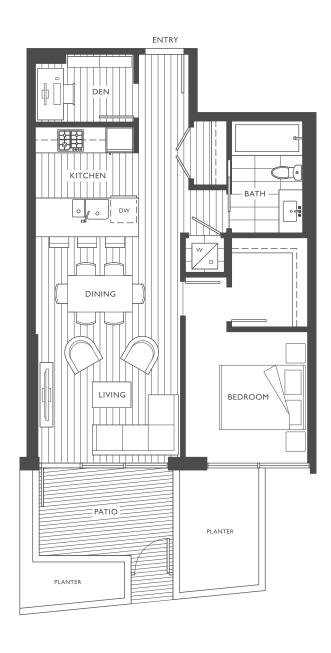






669 SF I BEDROOM + DEN I BATHROOM



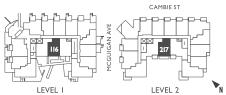


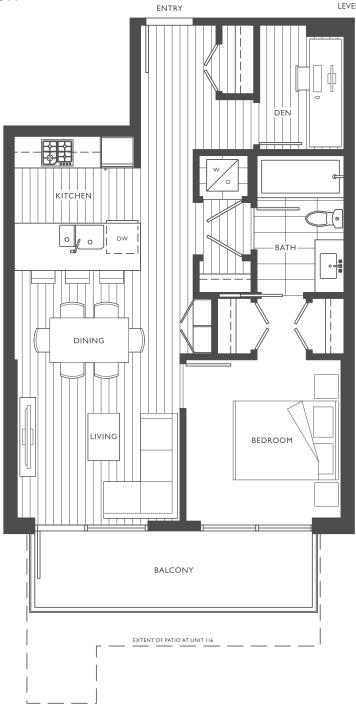
C9

648 - 659 SF

I BEDROOM + DEN

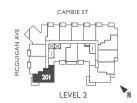
I BATHROOM





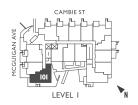
D1

- 2 BEDROOM
- 2 BATHROOM





D1A 877 SF 2 BEDROOM 2 BATHROOM

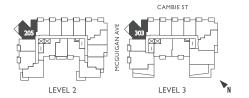


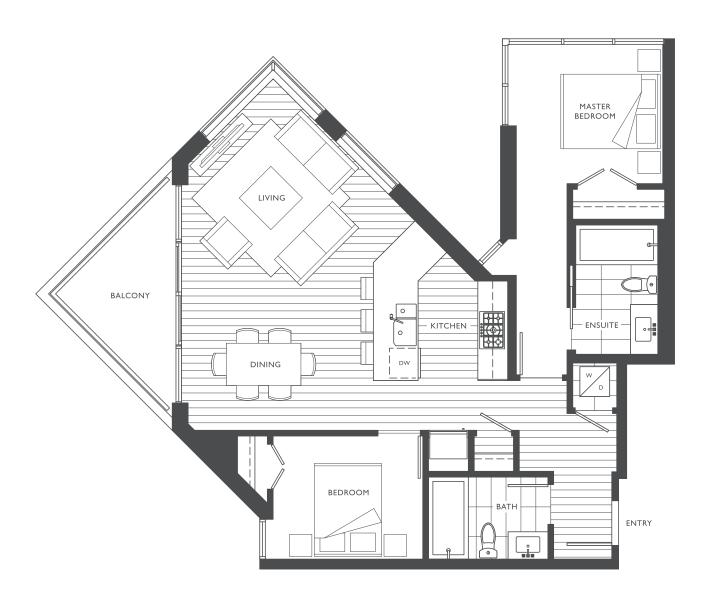




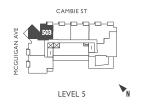


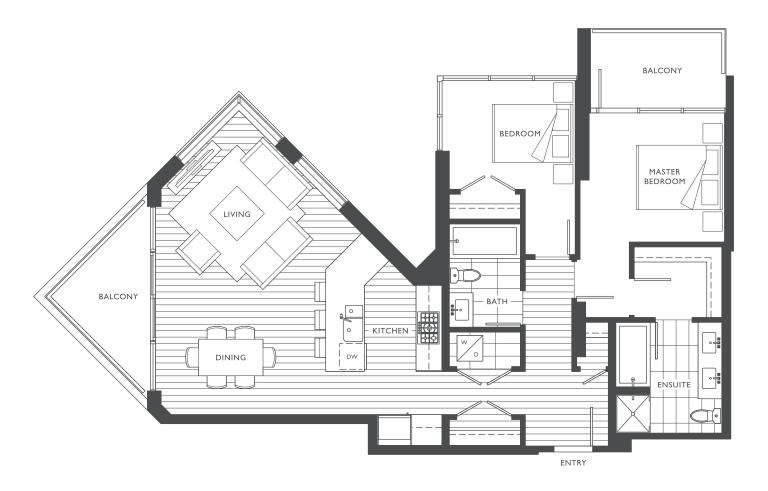
927 - 933 SF
2 BEDROOM
2 BATHROOM



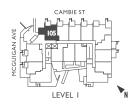


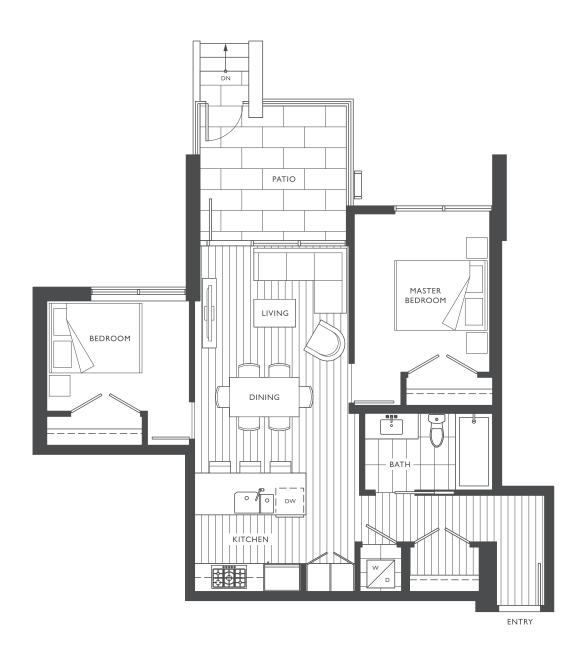
D5 1,055 SF 2 BEDROOM 2 BATHROOM



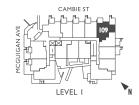


D6 765 SF 2 BEDROOM 1 BATHROOM



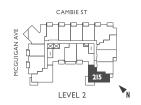


811 SF 2 BEDROOM 2 BATHROOM



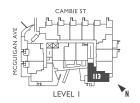


D8 852 SF 2 BEDROOM 2 BATHROOM





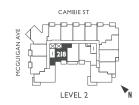
DSA 880 SF 2 BEDROOM 2 BATHROOM





D9

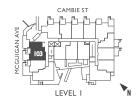
- 2 BEDROOM
- 2 BATHROOM





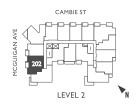
F1

- 2 BEDROOM + DEN
- 2 BATHROOM





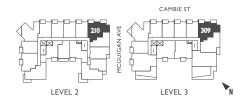
E 2 862 SF 2 BEDROOM + DEN 2 BATHROOM





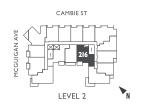
F3

- 2 BEDROOM + DEN
- 2 BATHROOM



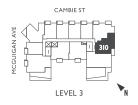


E5 872 SF 2 BEDROOM + DEN 2 BATHROOM





E6 966 SF 2 BEDROOM + DEN 2 BATHROOM





E 7 964 SF 2 BEDROOM + DEN 2 BATHROOM





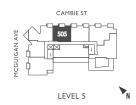
E8 960 SF 2 BEDROOM + DEN 2 BATHROOM





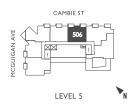
E9

- 2 BEDROOM + DEN
- 2 BATHROOM





E10 912 SF 2 BEDROOM + DEN 2 BATHROOM

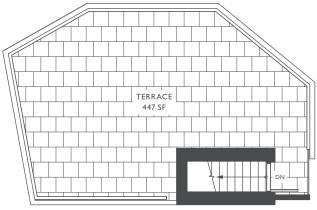




1,217 SF 3 BEDROOM 2.5 BATHROOM



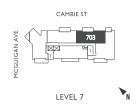




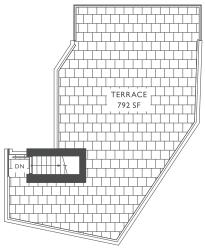
TERRACE SIZE NOT TO SCALE

F2 1,237 SF 3 BEDROOM 3 BATHROOM

1,237 SF





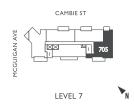


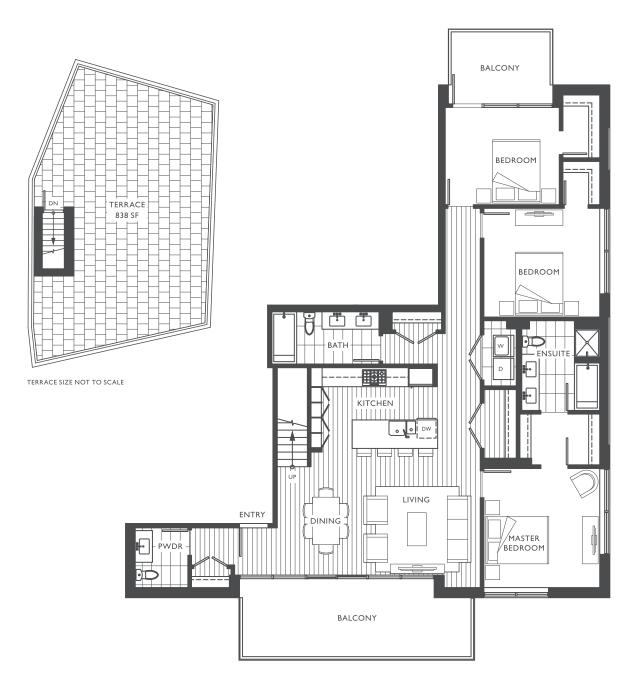
TERRACE SIZE NOT TO SCALE

$\mathsf{F3}^{\frac{1}{3}}$

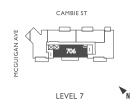
1,552 SF

- 3 BEDROOM
- 2.5 BATHROOM

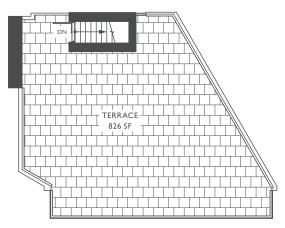




I,372 SF 3 BEDROOM 2.5 BATHROOM



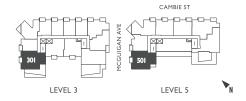




TERRACE SIZE NOT TO SCALE

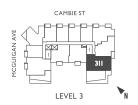
1,293 - 1,295 SF

3 BEDROOM + DEN
2 BATHROOM





62 1,193 SF 3 BEDROOM + DEN 2 BATHROOM





63 | 1,236 SF 3 BEDROOM + DEN 2 BATHROOM



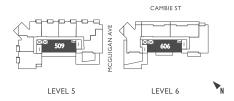






1,372 SF

3 BEDROOM + DEN
2.5 BATHROOM



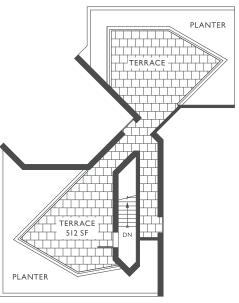


1,536 SF

3 BEDROOM + DEN
2.5 BATHROOM



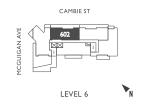


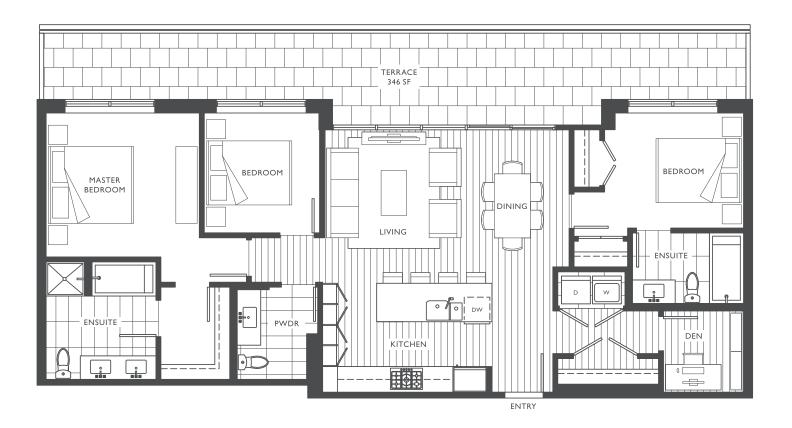


TERRACE SIZE NOT TO SCALE

1,217 SF

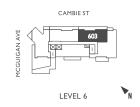
3 BEDROOM + DEN
2.5 BATHROOM





1,237 SF

3 BEDROOM + DEN
3 BATHROOM





1,552 SF

3 BEDROOM + DEN
2.5 BATHROOM





SITE PLAN

